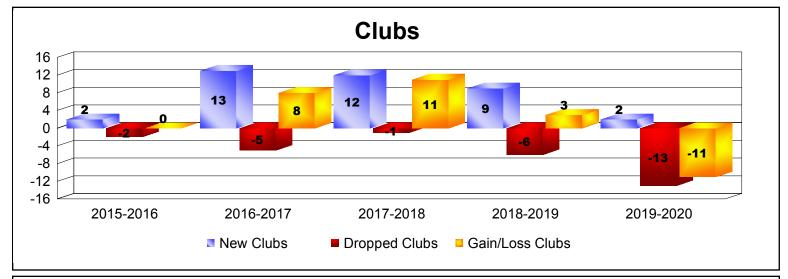
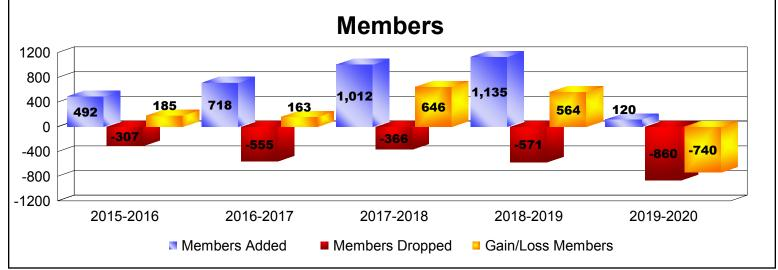
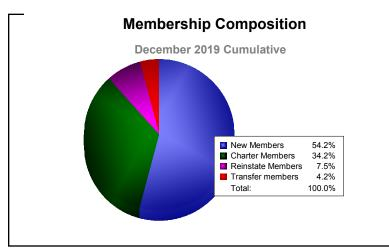
District 322 A

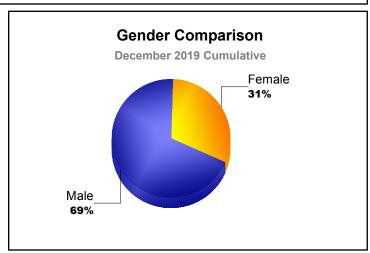
As of December 2019 Cumulative

| Year | New Clubs | Dropped Clubs | Gain/ Loss Clubs | New Members | Charter Members | Reinstate Members | Transfer Members | Total Member Added | Total Members Dropped | Gain/ Loss Members |
|-----------|--------------|------------------|------------------------|----------------|--------------------|----------------------|---------------------|--------------------------|-----------------------------|--------------------------|
| 2015-2016 | 2 | -2 | 0 | 388 | 48 | 29 | 27 | 492 | -307 | 185 |
| 2016-2017 | 13 | -5 | 8 | 411 | 264 | 37 | 6 | 718 | -555 | 163 |
| 2017-2018 | 12 | -1 | 11 | 622 | 315 | 71 | 4 | 1012 | -366 | 646 |
| 2018-2019 | 9 | -6 | 3 | 831 | 241 | 55 | 8 | 1135 | -571 | 564 |
| 2019-2020 | 2 | -13 | -11 | 65 | 41 | 9 | 5 | 120 | -860 | -740 |
| Average | 8 | -5 | 2 | 463 | 182 | 40 | 10 | 695 | -532 | 164 |









MBR0065 Page 1 of 1 1/6/2020 4:33:10AM